

Empirical oral AntibioticS for possible UTI in well appearing Young febrile infants (EASY)

A multicentre, randomised controlled, open-label, non-inferiority trial, comparing parenteral antibiotics with oral antibiotics for the management of suspected UTI in low risk infants.

Protocol Number	23012TW-CH		
Protocol Version (See Summary of Key Changes Form for Differences From Last Version)	V3.0 Final		
Protocol Date	25/09/2024		
Protocol Amendment Number	2		
ISRCTN	ISRCTN 10907780 https://www.isrctn.com/ISRCTN10907780		
SWAT ISRCTN	ISRCTN11990876 https://www.isrctn.com/ISRCTN11990876		
Ethics Reference Number	23/SC/0426		
Sources of Monetary or Material Sup	Sources of Monetary or Material Support		
Funder	National Institute for Health and Care Research Health Technology Assessment Programme; NIHR152733 www.fundingawards.nihr.ac.uk/award/NIHR152733		
Sponsor Details			
Sponsor	Belfast Health and Social Care Trust The Royal Hospitals Grosvenor Road Belfast, BT12 6BA Northern Ireland		
Chief Investigator	Dr Thomas Waterfield Wellcome-Wolfson Institute for Experimental Medicine Queen's University Belfast 97 Lisburn Road Belfast, BT9 7BL Northern Ireland		

Doc no: TM09-LB01 Page 1 of 48

PROTOCOL AUTHORISATION

Protocol Title	Empirical oral AntibioticS for possible UTI in well		
2 / / / / / / / / / / / / / / / / / / /	appearing Young febrile infants (EASY)		
Protocol Acronym (if applicable)	EASY		
Protocol Number	23012TW-CH		
Protocol Version Number/Date	V3.0 Final_25/09/2024		
Protocol Amendments	 v1.0 to v2.0 Change to inclusion/exclusion criteria (section 7) Clarification of primary and secondary outcomes (section 10) and study objectives (section 5) Change to time of randomisation (within 24 hours of hospital attendance) Update to Screening Procedure (section 11.1) Update to Statistical Methods (section 14.2.2) Update to Additional Analysis (section 14.4) Update to Health Economics Evaluation (section 14.3) Update to Study Within a Trial (SWAT) (section 15) Update to Study Schematic (Figure 1) Update to Study Timeline (Section 6.2/Table 3) Update to Schedule of Assessments (Table 6) Addition of trial identifiers (page 1) and update to List of Abbreviations 		
	 v2.0 to v3.0 Change to inclusion/exclusion criteria (section 7.3) Change to Study Summary (section 1 – inclusion/exclusion criteria) Change to Screening Procedure (section 11.1) Addition of trial identifiers (page 1) Update to section 7.1 and 12.2. In hours/out of hours no longer specified. Update to Participant Follow-Up at Day 7 and Day 28 (section 12.3) to allow the collection of data from patient medical notes 		

A review of the protocol has been completed and is understood and approved by the following:

Doc no: TM09-LB01 Page 2 of 48

		//
Chief Investigator	Signature	Date
		//
Statistician	Signature	Date

Doc no: TM09-LB01 Page 3 of 48

TABLE OF CONTENTS

LI	IST OF	ABBREVIATIONS	8
1	STU	JDY SUMMARY	10
2	STU	JDY TEAM	13
3	RO	LES AND RESPONSIBILITIES	15
	3.1	Funder	15
	3.2	Sponsor	15
	3.3	Trial Oversight Committees	15
	3.3.1 3.3.2	Trial Management Group (TMG) Trial Steering Committee (TSC)	15
	3.3.3	Data Monitoring and Ethics Committee	15
	3.3.4	User Involvement or Any Other Relevant Committees	16
4	ВА	CKGROUND AND RATIONALE	16
	4.1	Background Information	16
	4.2	Rationale for the Study	18
5	STU	JDY AIM AND OBJECTIVES	19
	5.1	Research Hypothesis	19
	5.2	Study Aim	19
	5.3	Study Objectives	19
6	STU	JDY DESIGN	19
	6.1	Study Design	19
	6.2	Internal Pilot	19
	6.3	Study Schematic Diagram	20
	6.4	Study Timelines	21
	6.5	End of Study	21
7	TRI	AL SETTING AND PARTICIPANT ELIGIBILITY CRITERIA	22
	7.1	Trial Setting	22
	7.2	Trial Population	22
	7.3	Eligibility Criteria	
	7.3.1 7.3.2	Inclusion Criteria Exclusion Criteria	
	7.3.2	Co-enrolment Guidelines	
R	TRI	AL INTERVENTIONS	23

	8.1	Study Intervention and Comparator (standard care)	. 23
	8.2 8.2.1 8.2.2 8.2.3 8.2.4	Assignment of Intervention Sequence Generation Allocation Concealment Mechanism Allocation Implementation Blinding	. 24 . 24 . 24
9		JDY INVESTIGATIONAL MEDICINAL PRODUCTS	
	9.1	Safety Considerations of the Intervention	25
	9.2	Study Drug	
	9.3	Study Drug Storage	
	9.4	Study Drug Prescribing, Labelling and Dispensing	
	9.5	Study Drug Accountability	
	9.6	Study Drug Administration	
	9.7	Study Drug Termination Criteria	. 26
	9.8	Study Drug Adherence	. 26
	9.9	Concomitant Care	. 26
1(0 OU	TCOMES and OUTCOME MEASURES	. 27
	10.1	Primary Outcome	27
	10.2	Secondary Outcomes	
1	1 SCF	REENING, CONSENT and RECRUITMENT	
	11.1	Screening Procedure	. 27
	11.2	Informed Consent Procedure	
	11.3	Withdrawal of Consent	. 29
	11.4	General practitioner (GP) Contact	. 29
12	2 SCH	HEDULE of ASSESSMENTS	. 29
	12.1	Participant Assessments	. 29
	12.2	Procedures to Support Parents/Guardians and Maintain Participant Safety	
	12.3	Participant Follow-Up at Day 7 and Day 28	
	<i>12.4</i> 12.4.1	Study Instruments for Participant Follow-Up	
	12.4.2 12.4.3	Paediatric Quality of Life (PedsQL) Family Impact Module (Acute)	
1:	3 DAT	ΓA COLLECTION and MANAGEMENT	. 32
	13.1	Data Collection	. 32
	13.2	Data Quality	. 33
	13.3	Data Management	. 33

14	ST	ATISTICAL CONSIDERATIONS	33
14	1 . 1	Sample Size	33
14	1.2	Data Analysis	33
	14.2.	, i	
	14.2.		
	1.3	Health Economics Evaluation	
	1.4	Additional Analysis	
14	1.5	Missing Data	35
15 addi		JDY WITHIN A TRIAL: Impact on recruitment by using an infographic in to the participant information sheet	36
15	5.1	Objectives	36
15	5.2	Background	36
15	5.3	Intervention and Comparator (SWAT Objective 1)	36
15	5.4	Participants	36
15	5.5	Randomisation	37
15	5.6	Consent	37
15	5.7	Outcome Measures	37
15	5.8	Analysis	37
16	PH.	ARMACOVIGILANCE	38
16	6.1	Definition of Adverse Events	38
16	5.2	Adverse Event Reporting	39
16	5.3	Assessment of Causality	39
16	6.4	Assessment of Severity	40
16	5.5	Assessment of Seriousness	40
16	5.6	Assessment of Expectedness	40
16	6.7	Recording and Reporting of Adverse Events and Serious Adverse Events	41
16	5.8	Suspected Unexpected Serious Adverse Reaction (SUSAR)	41
16	6.9	Recording and Reporting Urgent Safety Measures	41
17	DA	TA MONITORING	42
17	7.1	Data Access	42
17	7.2	Monitoring Arrangements	42
18	RE	GULATIONS, ETHICS AND GOVERNANCE	42
18	3.1	Regulatory and Ethical Approvals	42
18	3.2	Protocol Compliance	42
18	3.3	Protocol Amendments	43
18	3.4	Good Clinical Practice	43
18	3.5	Indemnity	43

18.6	Participant Confidentiality	<i>4</i> 3
18.7	Record Retention	43
18.8	Competing Interests	43
19 DIS	SSEMINATION/PUBLICATIONS	44
19.1	Publication Policy	44
19.2	Authorship Policy	44
19.3	Data Access/Sharing	44
20 RE	FERENCES	45
21 AP	PENDICES	48
21.1	Appendix 1: Paediatric Assessment Triangle	48

LIST OF ABBREVIATIONS

Abbreviation/ Acronym	Full Wording	
AE	Adverse Event	
AR	Adverse Reaction	
BHSCT	Belfast Health and Social Care Trust	
CI	Chief Investigator	
CONSORT	Consolidated Standards of Reporting Trials	
CRF	Case Report Form	
СТА	Clinical Trial Authorisation	
CTIMP	Clinical Trial of an Investigational Medicinal Product	
СТИ	Clinical Trials Unit	
DMEC	Data Monitoring and Ethics Committee	
DMP	Data Management Plan	
EASY	Empirical oral AntibioticS for possible UTI in well appearing Young febrile infants	
ED	Emergency Department	
FIDO	Febrile Infants Diagnostic assessment and Outcome study	
GAPRUKI	General and Adolescent Paediatric Research in the United Kingdom &	
	Ireland	
GCP	Good Clinical Practice	
GLM	Generalised Linear Models	
GP	GP General Practitioner	
HTA	Health Technology Assessment	
HRA	Health Research Authority	
HRQoL	Health-Related Quality of Life	
IB	Investigator's Brochure	
IBI	Invasive Bacterial Infection	
ICH	International Conference of Harmonisation	
IMP	Investigational Medicinal Product	
ISF	Investigator Site File	
ISRCTN	International Standard Randomised Controlled Trial Number	
ITT	Intention to Treat	
MHRA	Medicine and Healthcare Products Regulatory Agency	
NHS	National Health Service	
NICE	National Institute for Health and Care Excellence	
NICTU	Northern Ireland Clinical Trials Unit	
NIHR	National Institute for Health Research	
PedsQL	Paediatric Quality of Life	
PERUKI	Paediatric Emergency Research in the UK and Ireland	
PI	Principal Investigator	
PIS	Patient Information Sheet	
PPIE	Patient and Public Involvement and Engagement	
RCT	Randomised Controlled Trial	
RD	Risk Difference	
R&D	Research & Development	
REC	Research Ethics Committee	
SAE	Serious Adverse Event	
SAP	Statistical Analysis Plan	

Doc no: TM09-LB01 Page 8 of 48

SAR	Serious Adverse Reaction
SEAR	Screened, Eligible, Approached, Randomised
SDV	Source Data Verification
SOP	Standard Operating Procedure
SPC	Summary of Product Characteristics
SUSAR	Suspected Unexpected Serious Adverse Reaction
SWAT	Study Within a Trial
TMF	Trial Master File
TMG	Trial Management Group
TSC	Trial Steering Committee
UTI	Urinary tract infection

Doc no: TM09-LB01 Page 9 of 48

1 STUDY SUMMARY

Scientific title	A multicentre, randomised controlled, open-label, non-inferiority trial, comparing parenteral antibiotics with oral antibiotics for the management of suspected UTI in low risk infants.
Public title	Empirical oral AntibioticS for possible UTI in well appearing Young febrile infants (EASY)
Health condition(s) or problem(s) studied	Urinary Tract Infections (UTI)
Study Design	A multicentre, randomised controlled, open-label, non-inferiority trial, comparing parenteral antibiotics with oral antibiotics for the management of suspected UTI in low risk infants.
	Aim To assess the clinical effectiveness and cost-consequence of early oral antibiotics in infants presenting to hospital with suspected UTI who appear well and are at low risk of complications.
Study Aim and Objectives	 Objectives To determine if the clinical effectiveness of oral antibiotics pending urine culture results is non-inferior to parenteral antibiotics pending urine culture results in terms of treatment failure (i.e. the requirement for additional parenteral antibiotics) and a range of secondary outcomes. To evaluate the impact of oral antibiotics on healthcare resource use, costs and selected outcomes via a cost-consequence analysis.
Study Intervention and Comparator	Participants will be randomised in a 1:1 ratio to one of two treatment groups. Intervention: Oral antibiotics (the choice of oral antibiotic prescribed is at the discretion of the clinical team and should reflect locally agreed prescribing protocols). Comparator: Parenteral antibiotics (the choice of parenteral antibiotic prescribed is at the discretion of the clinical team and should reflect locally agreed prescribing protocols).
Primary Outcome	Treatment failure (i.e. additional parenteral antibiotics) within seven days of randomisation

Doc no: TM09-LB01 Page 10 of 48

1. Treatment failure (i.e. additional parenteral antibiotics) assessed at day 28 2. Escalation in care defined as, escalation in the level of care (i.e. admission from home, admission to intensive care or a high dependency unit) OR change in antibiotic therapy OR death due to poor response. Assessed at 7 and 28 days. 3. Time to defervescence 4. Time to normal feeding 5. Time to normal activity 6. Length of stay **Secondary Outcomes** 7. Antibiotic-associated adverse events (including diarrhoea and allergic reaction) 8. Antibiotic adherence (full course taken or no more than two missed doses) 9. Paediatric quality of life (measured using PedsQL acute infant version) 10. Family impact (measured using PedsQL Family Impact Module acute version) 11. Health service use and costs Inclusion criteria 1. 29 to 90 days of age (Infants from their 29th day of life to their 90th day of life inclusive. Day of birth is day 1 of life) 2. Suspected urinary tract infection (UTI) requiring treatment with antibiotics 3. History of fever as defined as temperature ≥38°C measured by any method OR likely fever in last 24 hours including subjective fever reported by caregiver 4. Abnormal urinalysis defined as: (1) abnormal urinary dipstick test (leucocyte esterase ≥1+, or nitrite ≥Trace) OR (2) abnormal urine microscopy (≥5 white Key Inclusion and Exclusion Criteria cells per high-power field in centrifuged urine or ≥10 white cells per mm3 in un-centrifuged urine or bacteriuria with any bacteria per high power field) **Exclusion criteria** 1. Born at <30 weeks gestation 2. Discharged from hospital more than 7 days after 3. History of re-admission to hospital that required treatment with parenteral antibiotics 4. Known or suspected structural renal abnormality 5. Evidence of sepsis and/or meningitis (appear unwell, shock, hypotension, altered mental state, bulging fontanelle, lumbar puncture suggestive of bacterial meningitis)

Doc no: TM09-LB01 Page 11 of 48 Received vaccination within 48 hours of attendance

	7. Sodium < 128mmol/l on lab or blood gas sample
	8. Potassium > 6.5 mmol/l on lab sample
	9. Plasma creatinine > 50 micromol/l
	10. Inability to tolerate oral medication
	11. Urine sample was not sent for culture
	12. Received additional antibiotics (with the exception of
	the parenteral antibiotic administered within 24
	hours of hospital attendance)
	13. Declined consent for participation
	14. Not well on global clinical assessment using the
	paediatric assessment triangle assessed by
	consultant grade doctor
Countries of Recruitment	England, Northern Ireland, Scotland, Wales
Study Setting	Paediatric emergency departments (ED)
Target Sample Size	584
Study Duration	42 months

Funder Statement

This study is funded by the National Institute for Health and Care Research (NIHR) Health Technology Assessment (HTA) Programme (Project Reference NIHR 152733). The views expressed are those of the author(s) and not necessarily those of the NIHR or the Department of Health and Social Care.

Doc no: TM09-LB01 Page 12 of 48

2 STUDY TEAM

	Dr Thomas Waterfield
	Wellcome-Wolfson Institute for Experimental Medicine
	Queen's University Belfast
Chief Investigator	97 Lisburn Road
emer mvestigator	Belfast, BT9 7BL
	Northern Ireland
	Email: t.waterfield@qub.ac.uk
	Ronan McMullan
	Queen's University Belfast
	Mark Lyttle
	University Hospitals Bristol NHS Foundation Trust
	Stuart Hartshorn
	Birmingham Women's and Children's NHS Foundation Trust
	Kerry Woolfall
	University of Liverpool
	Sanjay Patel
	University Hospital Southampton NHS Foundation Trust
Co-Investigators	Wesley Hayes
	Great Ormond Street Hospital for Children NHS Foundation Trust
	Ashley Agus
	Northern Ireland Clinical Trials Unit
	Christina Campbell
	Northern Ireland Clinical Trials Unit
	Kathryn Ferris
	Queen's University Belfast
	Andrew Davidson
	Patient Representative
	Christina Campbell
Statistician	Northern Ireland Clinical Trials Unit
	Ashley Agus
Health Economist	Northern Ireland Clinical Trials Unit
	Northern Ireland Clinical Trials Unit (NICTU)
	7 Lennoxvale
Clinical Trials Unit	Belfast, BT9 5BY
	Northern Ireland

Doc no: TM09-LB01 Page 13 of 48

	Belfast Health and Social Care Trust (BHSCT)			
Sponsor	Alison Murphy Research Manager Research Office 2nd Floor King Edward Building The Royal Hospitals Grosvenor Road Belfast, BT12 6BA Northern Ireland Email: alison.murphy@belfasttrust.hscni.net			
Sponsor Pharmacist	Margaret McFarland Lead Clinical Trials Pharmacist The Royal Hospitals Grosvenor Road Belfast, BT12 6BA Northern Ireland Email: margaret.mcfarland@belfasttrust.hscni.net			
Sponsor's Reference	23012TW-CH			
Contact for public queries	Clinical Trial Manager Northern Ireland Clinical Trials Unit (NICTU) 7 Lennoxvale Belfast, BT9 5BY Northern Ireland Email: EASYSTUDY@nictu.hscni.net			
Contact for scientific queries	Dr Thomas Waterfield Wellcome-Wolfson Institute for Experimental Medicine Queen's University Belfast 97 Lisburn Road Belfast, BT9 7BL Northern Ireland Email: t.waterfield@qub.ac.uk			

Doc no: TM09-LB01 Page 14 of 48

3 ROLES AND RESPONSIBILITIES

3.1 Funder

The National Institute for Health and Care Research (NIHR) Health Technology Assessment (HTA) Programme is providing the research costs to the EASY study (Reference NIHR152733), as the result of a commissioned call (HTA 22/1). Further details can be found at www.fundingawards.nihr.ac.uk/award/NIHR152733 and the formal Funder Statement can be found in Section 1, Study Summary. The funder has no role in the study design, data acquisition, analysis and interpretation, or manuscript preparation.

3.2 Sponsor

The Belfast Health and Social Care Trust (BHSCT) will act as Sponsor for the study and the Chief Investigator (CI) will take overall responsibility for the conduct of the trial. Separate agreements will be put in place between the Sponsor and each organisation undertaking Sponsor-delegated duties in relation to the management of the study. The Sponsor will have no role in the collection, analysis, and interpretation of data, writing of the report, and the decision to submit the report for publication.

3.3 Trial Oversight Committees

3.3.1 Trial Management Group (TMG)

A Trial Management Group (TMG) will be established and Chaired by the CI. It will comprise the CI and representatives from the Clinical Trials Unit (CTU), and any other co-investigators who provide trial specific expertise as required at the time. The TMG will meet face to face or by teleconference on a monthly basis, and will communicate between times via telephone and email as needed. The roles and responsibilities of the TMG will be detailed in the TMG Charter. Meetings will be formally minuted and a list of actions recorded and stored in the Trial Master File (TMF). All day-to-day activity will be managed by the Trial Manager, in consultation with the CI as needed, providing a streamlined approach for handling enquiries regarding the trial and disseminating communications.

3.3.2 Trial Steering Committee (TSC)

A Trial Steering Committee (TSC) will be convened to provide oversight with respect to the conduct of the study on behalf of the Funder and Sponsor. An independent chair will lead the TSC, with at least 75% independent membership. The TSC will include the CI, a Patient and Public Involvement and Engagement (PPIE) representative, an independent statistician and a group of experienced paediatric emergency consultants and trialists. The membership, the role of the TSC and the frequency of meetings will be listed in the TSC Charter. The TSC, in the development of this protocol and throughout the trial, will take responsibility for monitoring and guiding overall progress, scientific standards, operational delivery and protecting the rights and safety of trial participants. Meetings will be formally minuted and stored in the TMF. On occasion, observers may be invited and in attendance at TSC meetings, such as the Sponsor or Funder representatives or the Trial Manager to provide input on behalf of the CTU.

3.3.3 Data Monitoring and Ethics Committee

An independent Data Monitoring and Ethics Committee (DMEC) will be convened, comprising two independent clinicians with experience in undertaking clinical trials in paediatric emergency medicine and an independent statistician. The DMEC's overarching responsibility is to safeguard the interests of trial participants, in particular with regard to safety, and assist and advise the TSC so as to protect

Doc no: TM09-LB01 Page 15 of 48 Protocol v3.0 Final_25/09/2024

the validity and credibility of the trial. The membership, the role of the DMEC and the frequency of meetings will be listed in the DMEC Charter. The DMEC will meet to agree conduct and remit, which will be detailed in the DMEC Charter and include: monitoring the data and making recommendations to the TSC on whether there are any ethical, safety, or other reasons why the trial should not continue; considering the need for any interim analysis; advising the TSC regarding the release of data and/or information; considering data emerging from other related studies; and making recommendations to stop the trial for benefit on the basis of an effect estimate that is likely to influence decisions about the use of the relevant therapy by clinicians outside of the trial. Meetings will be formally minuted and stored in the TMF. Following recommendations from the DMEC, the TSC will decide what actions, if any, are required. It will be the responsibility of the TSC to inform the Sponsor if concerns exist about participant safety, following which the Sponsor will take appropriate action.

If a trial extension and/or funding is required above the level originally requested, the independent DMEC may be asked by the CI, TSC, Sponsor or Funder to provide advice and, where appropriate, information on the data gathered to date in a way that will not compromise the trial.

3.3.4 User Involvement or Any Other Relevant Committees

The PPIE co-applicant will attend TMG meetings when possible and there will be an independent PPIE member on the TSC to ensure appropriate representation of, and sensitivity to, the views of parents/guardians. Parent/guardian experience of paediatric emergency care will be taken into consideration when preparing participant information leaflets and consent forms. In addition a PPIE Advisory Group will be convened and actively contribute to the design and content of all participant-facing materials throughout the course of the study.

4 BACKGROUND AND RATIONALE

4.1 Background Information

Dogma states that because young febrile infants, under three months of age are at higher risk, than older children, of bacterial infections such as bacterial meningitis, bacteraemia and urinary tract infection (UTI) they should all be treated with broad-spectrum parenteral antibiotics [1-5]. Over the last two decades, this "just in case" approach has been challenged as research from the UK, Europe and the USA has shown that it is possible to identify a lower risk group of infants who do not require parenteral antibiotics [1-5]. In this lower risk cohort, the rates of the most serious bacterial infections (meningitis, bacterial sepsis) are extremely low and similar to those of older febrile children (0.2% -0.7%) [6,7]. However, concern remains that the febrile infant who appears well may have an evolving UTI. UTIs are the most common serious bacterial infection (SBI) observed in febrile infants, accounting for over 90% of all SBIs in this age group [1-4]. Diagnosing UTIs in young infants is difficult for a number of reasons. The clinical features of UTI are non-specific (poor feeding, unsettled, fever, vomiting), and non-invasive urine collection is challenging because young infants cannot provide an on demand midstream urine sample; instead, urine samples have to either be "caught" in a dish by a parent or collected in a urine pad placed inside the nappy. This means that many of these urine samples are low volume and contaminated with faecal matter making urine microscopy unreliable [8-12]. These challenges lead to a necessarily cautious approach, with UK national guidelines advising broadspectrum parenteral antibiotics for all febrile infants under three months of age with suspected UTI pending culture results [13,14]. Conversely, UK national guidelines advise that infants over three months of age are suitable for oral antibiotic therapy pending culture results [15,16]. The discrepancy in prescribing practices is due to uncertainty around the absorption of oral antibiotics in younger infants [17]. The overwhelming evidence however, shows that outside of the neonatal period (<28 days), oral antibiotics are well absorbed, well tolerated and effective at treating UTI [17-25]. Faced

Doc no: TM09-LB01 Page 16 of 48 with concerns over the theoretical risk of missed SBI and the challenges of diagnosing UTI in young infants many clinicians simply admit all febrile infants and treat them with parenteral antibiotics "just in case". This "just in case" approach explains why febrile infants under three months of age incur significantly higher healthcare resource use than any other febrile age group [26]. It has been reported that amongst the lowest risk infants where parenteral antibiotics could have been avoided, the cost of admission and parenteral antibiotic therapy is ten times higher than that of those discharged (£1352/child) [26]. Avoiding "just in case" parenteral antibiotics has the potential to significantly reduce healthcare costs, reduce the demand for paediatric inpatient beds and improve the patient and family experience through shorter hospital stays and fewer painful procedures.

In preparation for this protocol we conducted a Medline literature search (updated 15/03/2023). The search terms were "urinary tract infection" AND "oral antibiotics" limited to include children under 23 months of age. The initial search returned 37 studies of which 29 were either not relevant or were editorials, narrative reviews and correspondence. There were eight relevant manuscripts including four clinical trials (summarised in Table 1), a Cochrane review and three systematic literature reviews combined with consensus guidelines [18-25]. The clinical trials summarised in table 1 all demonstrated that oral antibiotics and early switch from parenteral to oral antibiotics were non-inferior to parenteral antibiotics alone in terms of duration of fever and complications [19-22]. These findings were supported by the Cochrane review that found no difference in the duration of fever or renal damage between parenteral and oral antibiotic treatment strategies for suspected UTI [18].

Of the four clinical studies two were clinical trials directly comparing oral antibiotics with parenteral antibiotics for UTI. The first (published in 1999) was by Hoberman et al and was conducted in the USA [20]. They performed a randomised controlled trial involving infants with febrile UTI. They randomised 306 (144 under six months of age) infants to receive either oral or parenteral antibiotics. They found no difference between treatment groups for time to defervescence, microbiological cure and complications such as recurrent UTI and renal scarring [20]. They did however, report a significant difference in treatment costs with the parenteral treatment arm costing over double that of the oral treatment arm (\$3577 vs \$1473) [21]. Similarly in 2007 Montini et al published a randomised controlled non-inferiority trial of oral versus parenteral antibiotics for febrile UTI conducted in Italy [21]. This included 186 infants under six months of age. They too found no difference in time to defervescence, rates of microbiological cure, normalisation of infection markers and complications such as renal scarring [21].

Several international consensus guidelines have been published that recommend oral antibiotics as first-line treatment for infants with suspected UTI [23-25]. The Swiss consensus guidelines published in 2021 recommend oral antibiotics as first-line for all young infants if they are able to tolerate oral medication and are clinically well [23]. Canadian guidance from 2014 recommends oral antibiotics for infants over 28 days of age but with additional monitoring and most recently (2021) the American Academy of Paediatrics have advised that well appearing infants over 28 days of age with suspected UTI should be treated with oral antibiotics as first line therapy [24,25]. Prior to preparing this application we searched www.clinicaltrials.gov for potentially similar clinical trials. This search was repeated on the 15/03/23. There are currently 122 trials relating to UTI in children. None of them were similar or demonstrated overlap to EASY.

Doc no: TM09-LB01 Page 17 of 48

Table 1. Studies comparing oral versus intravenous antibiotic therapy for UTIs in febrile infants

Author	Year	Country	N	Antibiotic Intervention	Design	Outcome	Comments
Hoberman	1999	USA	306	Oral Vs IV	RCT	Duration of fever, microbiological cure, recurrence, renal scarring	No difference between groups.
Montini	2007	Italy	502	Oral Vs IV	RCT	Duration of fever, microbiological cure, Renal scarring	No difference between groups
Bocquet	2011	France	171	Early switch to oral Vs Prolonged IV	RCT	Duration of fever Renal scarring	No difference between groups
Olson	2022	USA	174	Early switch to oral Vs Prolonged IV	Cohort	Length of stay	Shorter length of stay in oral group

4.2 Rationale for the Study

In the UK, the diagnosis and management of febrile young infants is primarily guided by the National Institute for Health and Care Excellence (NICE). Clinical guidelines CG54, NG143 and NG111 recommend that all febrile infants, 90 days and younger, with a suspected UTI are admitted to hospital and treated with parenteral antibiotics [13-15]. However, this guidance is not always followed. In preparation for this project, we conducted the Febrile Infants Diagnostic assessment and Outcome study (FIDO) study [1] as an observational cohort study in six Paediatric Emergency Research in the UK and Ireland (PERUKI) sites between 31 August 2018 and 01 September 2019 [1]. The aims were to report the aetiology of infections amongst young febrile infants, validate clinical practice guidelines and assess current UK practices. That pilot work demonstrated that the average Paediatric Emergency Department in the UK and Ireland sees approximately one infant per day with a history of fever (based on 1942 cases). Of those with fever on arrival to hospital (n=555), 500 (90%) were admitted to hospital and 423 (76%) received parenteral antibiotics [1]. However, of these 555 infants febrile on arrival to hospital, only 11 (2%) had bacterial meningitis or bacterial sepsis and (67) 12% had a UTI [1].

Of the 555 febrile infants in the study, 114 (21%) met the American Academy of Paediatrics definition of "low risk" [>28 days of age, appear well, CRP of <20mg/l, absolute neutrophil count (ANC) < 5,200/mm3] and had abnormal urinalysis [2]. According to NICE guidance, all these infants should have been admitted to hospital and been given parenteral antibiotics [13-15] but only 81 (71% of the 114) were admitted to hospital and 33 (29%) were discharged home from ED with no oral antibiotic therapy. Amongst these 114 lower risk infants, 4 (4%) were diagnosed with a confirmed UTI and there were no cases of meningitis or bacterial sepsis. There was one case of treatment failure occurring in an infant who was not given parenteral antibiotics.

This pilot work demonstrates that clinicians do not routinely follow NICE guidance and that there appears to be considerable uncertainty regarding the management of well appearing febrile infants with abnormal urinalysis.

To resolve this uncertainty, the EASY study will determine if treating with oral antibiotics pending urine culture results, has the potential to safely reduce length of stay and reduce hospital costs, without requiring additional parenteral antibiotics within seven days of randomisation.

5 STUDY AIM AND OBJECTIVES

5.1 Research Hypothesis

Oral antibiotics are non-inferior to parenteral antibiotics for the treatment of suspected UTI in well appearing febrile infants at low risk of meningitis and bacterial sepsis.

5.2 Study Aim

To assess the clinical effectiveness and cost-consequence of early oral antibiotics in infants presenting to hospital with suspected UTI who appear well and are at low risk of complications.

5.3 Study Objectives

- 1. To determine if the clinical effectiveness of oral antibiotics pending urine culture results is non-inferior to parenteral antibiotics pending urine culture results in terms of treatment failure (i.e. the requirement for additional parenteral antibiotics) and a range of secondary outcomes.
- 2. To evaluate the impact of oral antibiotics on healthcare resource use, costs and selected outcomes via a cost-consequence analysis.

6 STUDY DESIGN

6.1 Study Design

A multicentre, randomised controlled, open-label, non-inferiority trial, comparing parenteral antibiotics with oral antibiotics for the management of suspected UTI in low risk infants.

6.2 Internal Pilot

An internal pilot study will run for the first 6 months of the trial to assess the feasibility of recruiting eligible participants and will inform the decision to progress to the main trial. This pilot will run from months 13-18 and will follow the processes described in the main study section below. Once a site is opened, defined by recruitment of their first participant, the target recruitment for each site will be 1.5 participants per month. With staggered opening of sites it is anticipated that pilot data will come from approximately 14 sites who will be set up during this period (out of the minimum of 18 in total for the full trial), and 17% of the total recruitment will be met. Therefore, the internal pilot recruitment target is 99. The pilot will be used to confirm screening, consent procedures, recruitment rates, and randomisation processes. Full details of the criteria for progression from the pilot to the full trial are given below.

If recruitment of 99 participants occurs more quickly than anticipated, progression to the full trial may occur earlier than 6 months at the discretion of the funder. The main parameter of interest to guide the progress of the trial and inform the procedures to be used in its delivery, is recruitment rates. Participants enrolled in the pilot will be included in the analysis of the main study.

The recommended traffic light system will guide progression [27] with appropriate actions according to observed performance:

Doc no: TM09-LB01 Protocol v3.0 Final_25/09/2024

Page 19 of 48

Green: Progress to main trial.

Amber: Discuss feasibility with the TSC and NIHR, and develop improvement plans. Aspects

evaluated to guide improving recruitment will include: number of eligible participants identified, percentage of participants randomised and reasons for non-randomisation,

recruitment site performance, and review of recruitment procedures.

Red: Discuss cessation of the trial with the TSC and NIHR.

Table 2 presents a detailed breakdown of the internal pilot recruitment outcomes. The total number of participants recruited is based on the recruitment rate and the number of sites open during the pilot period.

Table 2. Detail of internal pilot phase during the first 6 months of recruitment

	Red	Amber	Green
% Threshold	<50%	50-99%	100%
Recruitment rate/site/month	<0.75	0.75-1.4	1.5
Number of sites opened	<7	7-13	14
Total number of participants recruited	<49	49-98	99

6.3 Study Schematic Diagram

The flow diagram depicting an overview of the trial is presented in Figure 1.

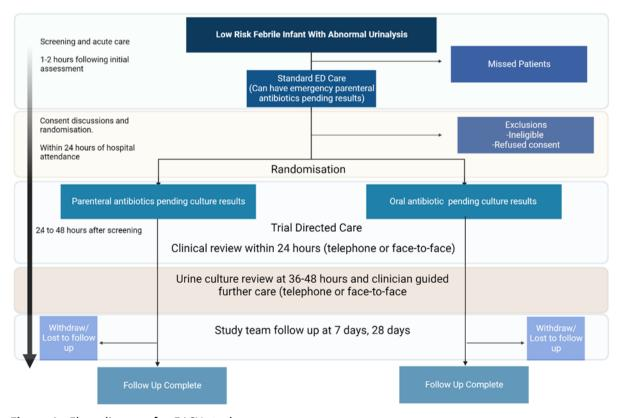


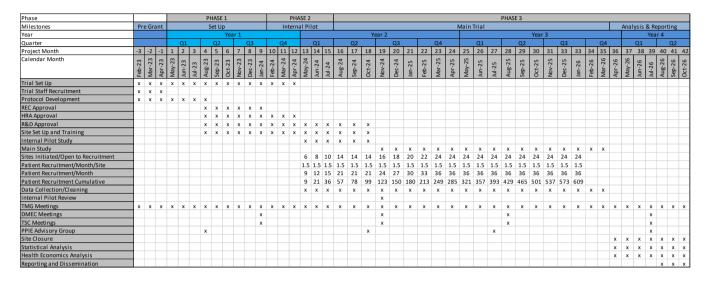
Figure 1. Flow diagram for EASY study

Doc no: TM09-LB01 Page 20 of 48

6.4 Study Timelines

The overall duration of the study is 42 months. Details of specific trial tasks and planned timelines are presented in Table 3.

Table 3. Study timeline and key tasks



Abbreviations: REC = Research Ethics Committee; MHRA = Medicines and Healthcare products Regulatory Agency; HRA = Health Research Authority; R&D = Research and Development; TMG = Trial Management Group; TSC = Trial Steering Committee; DMEC = Data Monitoring and Ethics Committee; PPIE = Patient and Public Involvement and Engagement

6.5 End of Study

The trial will end when all participants have completed their 28 day follow-up and database lock occurs. The trial will be stopped early if:

- Mandated by the Research Ethics Committee
- Mandated by the Medicines and Healthcare products Regulatory Agency
- Mandated by the Sponsor e.g. following recommendations from the DMEC
- Funding ceases

The REC that originally gave a favourable opinion of the trial and the MHRA who issued the clinical trial authorisation will be notified in writing if the trial has been concluded or stopped early.

Doc no: TM09-LB01 Page 21 of 48

7 TRIAL SETTING AND PARTICIPANT ELIGIBILITY CRITERIA

7.1 Trial Setting

Recruitment for the trial will take place in at least 18 paediatric emergency departments (EDs) and acute assessment units from across the UK, from within the Paediatric Research in the UK and Ireland (PERUKI) research network and the General and Adolescent Paediatric Research in the United Kingdom & Ireland (GAPRUKI) research network. Sites will be selected based on a wide geographical spread and they must provide evidence that they have:

- Access to the target population
- Local PI willing to lead the trial at that site and a local trial team
- A proven track record of participating in research
- Availability of either point-of-care urinalysis or laboratory microscopy 24 hours a day
- Access to laboratory testing for full blood count, C-reactive protein, creatinine 24 hours a day
- Ability to dispense trial medications 24 hours a day
- Ability to provide a dedicated phone number that can be accessed by parents/guardians in hours.
- Ability to provide a departmental phone number that can be accessed by parents/guardians out of hours.

Staff must also comply with the protocol, standard operating procedures (SOPs), the principles of Good Clinical Practice (GCP), regulatory requirements, and be prepared to participate in appropriate trial training. Training will be provided to sites who participate in the study. A list of study sites will be maintained in the TMF.

7.2 Trial Population

Participants will be screened from attendances to paediatric EDs and assessment units at recruiting sites. All participants who meet the study inclusion criteria will be entered into a screening log. If the participant is not recruited the reason will be recorded. This information is required to ensure the study can be reported in keeping with Consolidated Standards of Reporting Trials (CONSORT) guidelines (www.consort-statement.org).

7.3 Eligibility Criteria

Participants will be assessed using the inclusion and exclusion criteria set out below. Eligibility to participate in the trial will be confirmed by a physician who is named on the Delegation Log. The medical care given to, and medical decisions made on behalf of, trial participants will be the responsibility of an appropriately qualified treating physician. Participants will be eligible to participate in the study in accordance with the following criteria:

7.3.1 Inclusion Criteria

- 1. 29 to 90 days of age (Infants from their 29th day of life to their 90th day of life inclusive. Day of birth is day 1 of life)
- 2. Suspected urinary tract infection (UTI) requiring treatment with antibiotics
- 3. History of fever as defined as temperature ≥38°C measured by any method OR likely fever in last 24 hours including subjective fever reported by caregiver

Doc no: TM09-LB01 Protocol v3.0 Final_25/09/2024

Page 22 of 48

4. Abnormal urinalysis defined as: (1) abnormal urinary dipstick test (leucocyte esterase ≥1+, or nitrite ≥Trace) OR (2) abnormal urine microscopy (≥5 white cells per high-power field in centrifuged urine or ≥10 white cells per mm3 in un-centrifuged urine or bacteriuria with any bacteria per high power field)

7.3.2 Exclusion Criteria

- 1. Born at <30 weeks gestation
- 2. Discharged from hospital more than 7 days after birth
- 3. History of re-admission to hospital that required treatment with parenteral antibiotics
- 4. Known or suspected structural renal abnormality
- 5. Evidence of sepsis and/or meningitis (appear unwell, shock, hypotension, altered mental state, bulging fontanelle, lumbar puncture suggestive of bacterial meningitis)
- 6. Received vaccination within 48 hours of attendance
- 7. Sodium < 128mmol/l on lab or blood gas sample
- 8. Potassium > 6.5 mmol/l on lab sample
- 9. Plasma creatinine > 50 micromol/l
- 10. Inability to tolerate oral medication
- 11. Urine sample was not sent for culture
- 12. Received additional antibiotics (with the exception of the parenteral antibiotic administered within 24 hours of hospital attendance)
- 13. Declined consent for participation
- 14. Not well on global clinical assessment using the paediatric assessment triangle* assessed by consultant grade doctor.[28]

*Paediatric Assessment Triangle (appendix 1):

Normal **Appearance** defined as having a normal cry, good muscle tone and alert. Normal **Circulation** defined as normal colour, heart rate less than 160 beats per minute and a central capillary refill time of less than three seconds. Normal **Work of breathing** defined as regular breathing without excessive respiratory muscle effort and RR<60 breaths per minute.

7.3.3 Co-enrolment Guidelines

Participants in the EASY study may be eligible for co-enrolment in other studies, and this will be decided on a case-by-case basis by the Trial Management Group. Participants enrolled in other investigational drug studies are not candidates for this study. Participants enrolled in other observational studies are potential candidates for this study. Co-enrolment with other studies should be documented in the Case Report Form (CRF).

8 TRIAL INTERVENTIONS

8.1 Study Intervention and Comparator (standard care)

When a febrile infant (under three months of age) attends hospital they should undergo blood and urine testing and may receive broad-spectrum parenteral antibiotics in the EDs or assessment unit pending laboratory results. This initial hospital assessment will be unaffected by the EASY study.

Clinicians will be free to perform investigations and administer parenteral antibiotics (standard care) during that initial assessment without delay.

Doc no: TM09-LB01 Protocol v3.0 Final_25/09/2024

Page 23 of 48

Administration of initial parenteral antibiotics, if required based on national clinical guidelines and local policy, should not be delayed pending consent discussions.

Screening should occur once initial laboratory results are known and only eligible "low risk" infants will be invited to participate in the trial.

Randomisation must occur within 24 hours of hospital attendance.

Eligible "low risk" participants will be randomised in a 1:1 ratio to one of two treatment groups.

Intervention: Oral antibiotics and continuation of oral treatment at least until urine culture results

are known (typically after 36 to 48 hours).

Comparator: Continuation of parenteral antibiotics (standard care) at least until urine culture

results are known (typically after 36 to 48 hours).

Section 9 of the protocol, outlines the oral and parenteral antibiotics to be used in the EASY study.

8.2 Assignment of Intervention

8.2.1 Sequence Generation

Participants will be randomised using an automated web-based or telephone system via randomly permuted blocks in a 1:1 ratio. There will be stratification by recruitment site, sex, age (29-60 days/61-90 days) and antibiotic use.

8.2.2 Allocation Concealment Mechanism

The randomisation sequence will be saved in a restricted section of the TMF, which can only be accessed by the trial statistician and not those who enrol or assign interventions.

8.2.3 Allocation Implementation

After informed consent, participants will be randomised via an automated web-based or telephone system. Sites will be provided with trial specific randomisation guidelines. Randomisation will be completed by an appropriately trained and delegated member of the research team. Each participant will be allocated their own unique Participant Study Number during the randomisation process, which will be used throughout the study for participant identification on all data collection forms and questionnaires. An entry will be recorded in the participants' medical notes noting enrolment into the study.

8.2.4 Blinding

This study will be a randomised, open label, unblinded trial. Parents/guardians, those who provide health care to the participants, and outcome assessors, will not be blinded to the allocated intervention in this trial. This reflects the pragmatic design focused on clinical effectiveness; it also permits realistic evaluation of the effect of the intervention on hospital admission to take account of admission for reasons other than parenteral antibiotic administration.

The trial statistician, who has no role in decision-making with regards the conduct of the trial, will be unblinded and this will also facilitate linkage with the DMEC. The remainder of the trial team will also

Doc no: TM09-LB01 Protocol v3.0 Final_25/09/2024

Page 24 of 48

be unblinded for the purposes of managing data collection, reviewing cases to assess protocol deviations, and to undertake pharmacovigilance duties.

9 STUDY INVESTIGATIONAL MEDICINAL PRODUCTS

9.1 Safety Considerations of the Intervention

Parenteral antibiotics are routinely given in standard clinical practice to treat suspected UTI until urine culture results are known. In the EASY study we are investigating the use of oral antibiotics pending urine culture results. The safety profile and efficacy of parenteral and oral antibiotics are well established and as they will be used in accordance with their marketing authorisations, the EASY study has been categorised as a Type A Clinical Trial of an Investigational Medicinal Product (CTIMP) study. As the risks are no higher than standard care, a risk-adapted approach to the management of the parenteral and oral antibiotics as investigational medicinal products has been adopted [29].

9.2 Study Drug

The most commonly prescribed oral antibiotics are cephalexin, co-amoxiclav and trimethoprim as outlined in Table 4 and these will be considered as investigational medicinal products (IMP) in the EASY study. These will be used as per the manufacturer's authorisation and within their licensed range of indications, dosage, and form (according to the Summary of Product Characteristics (SPC).

As in standard clinical practice, if the baby is sick within 30 minutes of administration of any doses of cephalexin, co-amoxiclav or trimethoprim, the dose should be repeated. If this occurs after 30 minutes, the dose should not be repeated and the oral antibiotic should be administered at the next scheduled dosing time. If the baby is sick within 30 minutes for 2 consecutive doses, the clinician should consider whether the oral antibiotic cannot be tolerated.

Table 4. Oral Antibiotics

Oral Antibiotics	
Cefalexin	Licensed and formsulations used in accordance with standard
Co-amoxiclav	Licensed oral formulations used in accordance with standard
Trimethoprim	care practice at participating sites

The most commonly prescribed parenteral antibiotics are ceftriaxone, cefotaxime, gentamicin, amoxicillin, cefuroxime and co-amoxiclav as outlined in Table 5 and these will be considered as investigational medicinal products (IMP) in the EASY study. These will be used as per the manufacturer's authorisation and within their licensed range of indications, dosage, and form (according to the Summary of Product Characteristics (SPC).

Table 5. Parenteral Antibiotics

Parenteral Antibiotics				
Ceftriaxone				
Cefotaxime				
Gentamicin	Licensed parenteral formulations used in accordance with			
Amoxicillin	standard care practice at participating sites			
Cefuroxime				
Co-amoxiclav				

9.3 Study Drug Storage

Study drug will be stored in accordance with manufacturer's recommendations and local practice.

Doc no: TM09-LB01 Page 25 of 48

9.4 Study Drug Prescribing, Labelling and Dispensing

When a participant is recruited a member of the research team will use the randomisation service to obtain the unique Participant Study Number and the treatment allocation assigned to the participant. Study drug will be prescribed and dispensed in accordance with usual local site prescription practice. There will be no additional labelling outside the usual practice at local sites. Communication will be given between the research and clinical teams as to which arm of the trial a participant has been randomised to, and participant enrolment into the trial and treatment allocation will be recorded in the clinical notes.

9.5 Study Drug Accountability

There will be no additional records of accountability for supply, administration or destruction of study drug outside the standard clinical practice for these products at the local hospital site.

9.6 Study Drug Administration

Oral and parenteral antibiotics will be given as per locally determined scheduled prescription.

9.7 Study Drug Termination Criteria

Antibiotic treatment may be ended or switched based on clinical assessment during admission or at dedicated telephone reviews. The study drug may also be terminated once urine culture results are known and if no longer clinically indicated.

9.8 Study Drug Adherence

Inpatient administration will be recorded in the hospital prescription chart. Post discharge from hospital, parents/guardians will be verbally asked about adherence at the follow up time points. Any omission of study drug will not be recorded as a protocol deviation.

9.9 Concomitant Care

Paracetamol and ibuprofen can be administered as required to control the infants fever and its associated symptoms. These drugs, and any other concomitant medications, will be recorded on the CRF.

Doc no: TM09-LB01 Page 26 of 48

10 OUTCOMES and OUTCOME MEASURES

10.1 Primary Outcome

The primary outcome is treatment failure (i.e. additional parenteral antibiotics) within seven days of randomisation.

Additional parenteral antibiotics in the standard care group is defined as:

- (i) administration of an additional parenteral antibiotic not prescribed as part of initial empirical treatment
- (ii) a change of parenteral antibiotics from standard empirical treatment
- (iii) re-commencing parenteral antibiotics after the decision to terminate parenteral antibiotics.

For the intervention group additional parenteral antibiotics are defined as administering parenteral antibiotics for any reason.

10.2 Secondary Outcomes

- 1. Treatment failure (i.e. additional parenteral antibiotics) assessed at day 28
- 2. Escalation in care defined as, escalation in the level of care (i.e. admission from home, admission to intensive care or a high dependency unit) OR change in antibiotic therapy OR death due to poor response. Assessed at 7 and 28 days.
- 3. Time to defervescence
- 4. Time to normal feeding (as reported by parent/guardian)
- 5. Time to normal activity (as reported by parent/guardian)
- 6. Length of stay
- 7. Antibiotic-associated adverse events (including diarrhoea and allergic reaction)
- 8. Antibiotic adherence (full course taken or no more than two missed doses)
- 9. Paediatric quality of life (measured using PedsQL acute infant version) within 24 hours of randomisation, day 7 and day 28
- 10. Family impact (measured using PedsQL Family Impact Module acute version) at day 7
- 11. Health service use and costs

11 SCREENING, CONSENT and RECRUITMENT

11.1 Screening Procedure

Participants will be screened from attendances to paediatric EDs and assessment units at recruiting sites. Eligible participants will then be discussed with their clinical team to confirm agreement with trial enrolment. If a participant is initially deemed to be unwell but then becomes well within 24 hours of hospital attendance, they can be reconsidered for participation in the EASY study.

All screening data must be recorded by the Principal Investigator (PI) or designee onto the EASY study screening database. The PI or designee will be required to submit screening data to the CTU each month. Monthly screening data will be used to monitor trial recruitment and provide feedback to sites. The collection of accurate screening data is also required to meet CONSORT 2010 trial reporting guidelines [30].

Doc no: TM09-LB01 Protocol v3.0 Final_25/09/2024

Page 27 of 48

The outcome of the screening process and reasons for the non-enrolment of potentially eligible participants will be recorded on the EASY study screening database using the Screened, Eligible, Approached, Randomised (SEAR) framework [31]. A minimal dataset will also be recorded for eligible and non-recruited participants which will include age, ethnicity and sex (with the exception of non-recruited participants in Scotland).

Screening: Enter <u>ALL</u> potentially eligible EASY participants who meet the EASY study inclusion criteria onto the screening log:

- 1. 29 to 90 days of age (Infants from their 29th day of life to their 90th day of life inclusive. Day of birth is day 1 of life)
- 2. Suspected urinary tract infection (UTI) requiring treatment with antibiotics
- 3. History of fever as defined as temperature ≥38°C measured by any method OR likely fever in last 24 hours including subjective fever reported by caregiver
- 4. Abnormal urinalysis defined as: (1) abnormal urinary dipstick test (leucocyte esterase ≥1+, or nitrite ≥Trace) OR (2) abnormal urine microscopy (≥5 white cells per high-power field in centrifuged urine or ≥10 white cells per mm3 in un-centrifuged urine or bacteriuria with any bacteria per high power field)

Eligibility Assessment: a physician will confirm the participant's eligibility or reason for exclusion. A participant may be eligible for enrolment assuming the eligibility criteria are met. If the participant is ineligible, the reason will be recorded on the screening log using the following codes:

- 1. Born at <30 weeks gestation
- 2. Discharged from hospital more than 7 days after birth
- 3. History of re-admission to hospital that required treatment with parenteral antibiotics
- 4. Known or suspected structural renal abnormality
- 5. Evidence of sepsis and/or meningitis (appear unwell, shock, hypotension, altered mental state, bulging fontanelle, lumbar puncture suggestive of bacterial meningitis)
- 6. Received vaccination within 48 hours of attendance
- 7. Sodium < 128mmol/l on lab or blood gas sample
- 8. Potassium > 6.5 mmol/l on lab sample
- 9. Plasma creatinine > 50 micromol/l
- 10. Inability to tolerate oral medication
- 11. Urine sample was not sent for culture
- 12. Received additional antibiotics (with the exception of the parenteral antibiotic administered within 24 hours of hospital attendance)
- 13. Declined consent for participation
- 14. Not well on global clinical assessment using the paediatric assessment triangle* assessed by consultant grade doctor.[28]

Approach: the participant's parent/guardian will be provided with information about the study and asked for their consent. If not approached, enter the reason for non-approach onto the screening log.

If **Randomised**: the participant's Participant Study Number will be recorded on the screening log. If the parent/guardian declined, enter the reason they declined consent on the screening log.

Doc no: TM09-LB01 Page 28 of 48

11.2 Informed Consent Procedure

A member of the clinical team will initially approach the parent/guardian of the participant. If the family is interested, they will be introduced to a researcher and presented with the participant information leaflet, consent form and provided with a verbal explanation of the trial procedures. If the trial site has been randomised to the Study Within a Trial (SWAT) intervention (section 15), the parent/guardian will also be provided with an infographic about the study. The family will then be given the opportunity to discuss issues related to the trial with the researcher.

The Principal Investigator (PI) (or designee) is responsible for ensuring that informed consent for trial participation is given for each participant by their parent/guardian. An appropriately trained doctor or nurse may take consent. The person taking informed consent must be GCP trained, suitably qualified and experienced, and have been delegated this duty on the delegation log. Appropriate signatures and dates must be obtained on the informed consent documentation prior to randomisation, collection of trial data and administration of the IMP. If no consent is given the participant cannot be enrolled into the trial.

11.3 Withdrawal of Consent

The parent/guardian may withdraw consent from the study at any time without detriment. If consent is withdrawn this will be documented in the participant's medical notes and in the CRF.

If the parent/guardian declines on-going participation, anonymised data recorded up to the point of withdrawal, will be included in the study analysis unless the parent/guardian requests otherwise.

11.4 General practitioner (GP) Contact

Sites will be advised to send a letter to the participants GP to advise them of their participation in the EASY study.

12 SCHEDULE of ASSESSMENTS

12.1 Participant Assessments

The frequency of assessments and follow up are detailed in the schedule of assessments (Table 6). The schedule defines the timing of assessments (with windows) necessary for data collection. Participants should be followed until the final follow-up assessment at day 28, even if antibiotics have been discontinued.

The decision to discharge a participant home is not mandated by the allocation to the oral antibiotic treatment group. The local clinical team should determine when the participant should be discharged and have agreed that it is an appropriate management strategy.

Doc no: TM09-LB01

Page 29 of 48

Table 6: Schedule of Assessments

Day/Timepoint	Screening	Baseline	Within 24*	36 – 48*	Follow Up	Follow Up
bay, imeponie	(Day 0)	(Day 0)	Hours of	Hours After	Day 7#	Day 28#
	(, -,	(, -,	Randomisation	Randomisation	(+/- 1 day)	(+/- 3 days)
At Hospital/Remote	Hospital	Hospital	Hospital/Remote	Hospital/Remote	Remote	Remote
Point of Care Dipstick	x	'	, ,	,		
Urinalysis						
Urine sample sent for	х					
microscopy and culture						
Eligibility	х					
Consent (Trial)		Х				
Admission Details		Х				
Demographics		Х				
Medical History		Х				
Symptoms		Х	Х	Х	х	х
Physical Examination		Х				
Full Blood Count (including		Х				
CRP, Creatinine,						
Electrolytes)						
Medications		Х	Х	Х	х	х
Hospital Resource Use			Х	Х	х	х
Antibiotic Administration		Х				
(pre randomisation)						
Randomisation		Х				
Antibiotic Administration			Х	Х	х	х
(post randomisation)						
Including						
Adherence/Tolerability						
Urine Culture Results			X	X		
Escalation in the level of			X	X	x	x
care/Readmission						
Adverse Events/		х	Х	X	x	x
Serious Adverse Events						
\$PedsQL Infant			Х		x	x
(completed by						
parent/guardian)						
\$PedsQL Family Impact					x	
(completed by						
parent/guardian)						
SWAT Questionnaire on				Х		
Consent						
(completed by						
parent/guardian)	 					
Health Resource Use and						х
Activities Questionnaire						
(administered by site staff						
via telephone)	<u> </u>					

^{*}Assessments will be face-to-face (hospital) or may be by telephone (remote) for participants who have been discharged. Within 24 hours, the parent/guardian should complete the PedsQL Infant Questionnaire.

Within 36-48 hours, site staff should remind the parent/guardian to complete the SWAT Questionnaire.

In the event that sites are unable to contact parents/guardians, please provide any information that is available from the patient's medical notes.

At day 7, site staff should remind the parent/guardian to complete the PedsQL Family Impact Questionnaire.

At day 7 and day 28, site staff should remind the parent/guardian to complete the PedsQL Infant Questionnaire.

At day 28, site staff should administer the Health Resource Use and Activities Questionnaire via telephone.

[#]Assessments will be by telephone (remote) for both cohorts.

12.2 Procedures to Support Parents/Guardians and Maintain Participant Safety

In this trial, normal pathways of care will be encouraged. However, there is a responsibility to balance this approach with the need to ensure the safety of all participants, particularly those treated with oral antibiotics who have been discharged prior to the urine culture results. In addition to standard clinical practice, additional measures for trial participants who have been randomised to oral antibiotics will be:

- Parents/guardians will be provided with a dedicated telephone contact number, allowing direct access to the local clinical team within hours, should they have any questions or concerns.
- Parents/guardians will be provided with a telephone contact number for the paediatric emergency department at the local site, which can be used at all other times, should they have any questions or concerns.
- Parents/guardians will be reassured that they can attend the emergency department at any time, should they have any concerns.
- Follow up assessments will be performed by an appropriately trained member of the clinical team via telephone at 24 hours and 36-48 hours after randomisation, asking the parent/guardian to report if their child has ongoing fever or other symptoms of concern. Symptom data will be monitored remotely during trial follow up by the local clinical team. If there are any concerns parents/guardians will be advised to attend the emergency department so that a medical review can be undertaken.

12.3 Participant Follow-Up at Day 7 and Day 28

Follow up assessments will be performed via telephone at day 7 (+/- 1 day) and day 28 (+/- 3 days). This will include an ongoing review of symptoms, antibiotic administration and adverse events. In addition, site staff should remind parents/guardians to complete the PedsQL Infant Questionnaire (day 7 and day 28) and the PedsQL Family Impact Questionnaire (day 7). At day 28, site staff should also administer the Health Resource Use and Activities Questionnaire via telephone. If site are unable to get in contact with the parents/guardians via telephone, the patient's medical notes can be used to collect relevant data.

12.4 Study Instruments for Participant Follow-Up

12.4.1 Paediatric Quality of Life (PedsQL) Infant Scales 1-12 month Version (Acute).

The PedsQL Infant Scales [32] 1-12 month Version is a 36-item modular, parent/guardian reported, health-related quality of life (HRQOL) instrument encompassing 5 scales: Physical Functioning (6 items), Physical Symptoms (10 items), Emotional Functioning (12 items), Social Functioning (4 items) and Cognitive Functioning (4 items). The Acute version asks the parent/guardian how much of a problem each item has been during the past 7 days. Responses are measured on a 5-point Likert scale (0 = never a problem; 1 = almost never a problem; 2 = sometimes a problem; 3 = often a problem; 4 = almost always a problem). Items are reverse scored and linearly transformed to a 0–100 scale (0 = 100, 1 = 75, 2 = 50, 3 = 25, 4 = 0), so that higher scores indicate better HRQOL. The total score is calculated as the sum of all the items divided by the number of items answered. Scale scores are computed as the sum of the items divided by the number of items answered. The PedsQL has previously been shown to be a valid and responsive indicator of HRQOL for short-term febrile illnesses evaluated in the ED [33].

Doc no: TM09-LB01 Page 31 of 48

12.4.2 Paediatric Quality of Life (PedsQL) Family Impact Module (Acute)

The PedsQL Family Impact Module [34] is 36-item modular parent/guardian self-reported, HRQQL instrument encompassing 6 scales: Physical Functioning (6 items), Emotional Functioning (5 items), Social Functioning (4 items), Cognitive Functioning (5 items), Communication (3 items), Worry (5 items), and 2 scales measuring parent/guardian reported family functioning: Daily Activities (3 items) and Family Relationships (5 items). The Acute version asks the parent/guardian how much of a problem each item has been during the past 7 days. Responses are measured on a 5-point Likert scale (0 = never a problem; 1 = almost never a problem; 2 = sometimes a problem; 3 = often a problem; 4 = almost always a problem). Items are reverse scored and linearly transformed to a 0-100 scale (0 = 100, 1 = 75, 2 = 50, 3 = 25, 4 = 0), so that higher scores indicate better HRQOL. The total score is calculated as the sum of all the items divided by the number of items answered. Scale scores are calculated as the sum of the items divided by the number of items answered. Parent/guardian HRQOL Summary Score (20 items) is calculated as the sum of the items divided by the number of items answered in the Physical, Emotional, Social, and Cognitive Functioning Scales. The Family Functioning Summary Score (8 items) is computed as the sum of the items divided by the number of items answered in the Daily Activities and Family Relationships Scales. Only one parent/guardian needs to complete the instrument and their relationship to the child will be recorded.

12.4.3 Health Service Use and Activities Impact Questionnaire

A study specific questionnaire will measure participants' use of primary care services since discharge as well as the impact of the participants' health condition on the parents'/guardians' ability to work and undertake their usual activities.

13 DATA COLLECTION and MANAGEMENT

13.1 Data Collection

To ensure accurate, complete, and reliable data are collected, the CTU will provide training to site staff. All data for an individual participant will be collected and recorded in source documents and transferred onto a bespoke, web-based, electronic CRF for the study. A data dictionary, record of automatic and manual data queries, and a full audit trail, will ensure data captured are consistent, reliable, and fully compliant with GCP and any other relevant regulatory requirements. For routinely collected clinical data the NHS record will be the source document. Participant identification on the CRF will be through their unique participant study number, allocated at the time of randomisation. Data will be collected and recorded on the electronic CRF by the PI or designee as per the CRF submission guidelines.

For the economic evaluation paediatric HRQoL will be measured using the PedsQL administered within 24 hours of randomisation, 7 days and 28 days. Hospital resource use data including readmissions and outpatient attendance will be collected via the CRF and primary care use will be collected using a brief questionnaire administered by site staff via telephone at 28 days. The questionnaire will also measure the impact of the participants' health condition on the parents'/guardians' ability to work or perform usual activities (see section 14.3). The PI or designee will provide the parent/guardian with the questionnaires prior to discharge. As part of the telephone follow up at 7 days and 28 days, the site staff will remind the parent/guardian to complete the questionnaires and return these in prepaid envelopes provided to the Trial Co-ordinating Centre.

Doc no: TM09-LB01

Protocol v3.0 Final 25/09/2024

13.2 Data Quality

The CTU will provide training to site staff on trial processes and procedures including CRF completion and data collection. Source data verification (SDV) will be completed by the CTU and will check the accuracy of entries on the electronic CRF against the source documents and adherence to the protocol. The extent of SDV to be completed is detailed in the Monitoring Plan.

Quality control is implemented by the CTU in the form of Standard Operating Procedures (SOPs), which encompass aspects of the clinical data management process, and ensure standardisation and adherence to International Conference of Harmonisation Good Clinical Practice (ICH GCP) guidelines and regulatory requirements.

Data validation will be implemented and discrepancy reports will be generated following data entry to identify discrepancies such as out of range, inconsistencies or protocol deviations based on data validation checks programmed in the clinical trial database.

A DMEC will be convened for the study to carry out reviews of the study data at staged intervals during the study.

13.3 Data Management

Following the entry of participant data into the study database, the data will be processed as per the CTU SOPs and the study specific Data Management Plan (DMP). Data queries will be generated electronically for site staff to clarify data or provide missing information, with the expectations that these queries will be completed within 14 days of receipt. All queries will be responded and amended within the study database.

14 STATISTICAL CONSIDERATIONS

14.1 Sample Size

With a treatment failure rate (i.e. additional parenteral antibiotics within 7 days of randomisation) of 0.5% and a non-inferiority margin of 2%, 524 participants are required based on 90% power and a 1-sided 97.5% Confidence Interval. Of the required population, it is estimated that up to 10% might not provide 7-day follow up. Therefore, a sample size of 584 is needed to obtain the 524 required for analysis.

14.2 Data Analysis

14.2.1 Analysis Population

Primary analysis will be conducted on all outcome data obtained from all participants as randomised and regardless of protocol adherence, i.e. intention to treat (ITT) analysis. Per-protocol analysis will also be conducted which will involve a comparison of treatment groups that includes only those participants who completed the treatment originally allocated. In view of the risk of bias arising from either analysis alone in a non-inferiority trial, we will conclude that non-inferiority of the intervention has been proven only if it is demonstrated in both analyses.

Doc no: TM09-LB01 Page 33 of 48

14.2.2 Statistical Methods

Baseline characteristics, follow-up measurements and safety data will be described using appropriate descriptive summary measures depending on the scale of measurement and distribution.

Analyses for the primary outcome will be 1-sided and at a significance level of 0.025 and investigated using generalised linear models (GLM) to estimate the risk difference (RD). The difference in treatment failure rate (95% CI) will be compared to the non-inferiority margin of 2%. Non-inferiority is established by showing that the upper bound of a one-sided 97.5% confidence interval for the difference in treatment failure rate is <2%.

A secondary comparison of the primary outcome between the two groups will be investigated using GLM, adjusting for site, sex, age, antibiotic use and other covariates

All remaining analyses for secondary outcomes will be two-sided and at a significance level of 0.05.

Binary outcomes between the two groups will be investigated using GLM, adjusting for covariates.

Comparison of continuous outcomes between the two groups will be investigated using independent t-tests or ANCOVA if appropriate or nonparametric equivalents.

We will include sensitivity analyses looking at treatment failure (day 28) and escalation in care (day 7 and day 28) for those children with a confirmed UTI*.

Statistical diagnostic methods will be used to check for violations of the assumptions, and transformations will be performed where required.

A detailed statistical analysis plan (SAP) will be written by the trial statistician prior to the final analysis.

14.3 Health Economics Evaluation

A switch from parenteral to oral antibiotics has the potential to reduce healthcare costs by reducing the observation time, facilitating an earlier discharge from hospital. A cost-consequence analysis will evaluate the impact of early discharge with oral antibiotics on healthcare resource use, costs and selected outcomes over a 28-day time horizon. The base-case analysis will be from a health service and personal social service perspective. Resource use data will be measured from randomisation until 28 days and will include length of stay, setting type (e.g. emergency assessment unit, ward, ambulatory care, HDU/ICU), readmissions to ED, outpatient visits and contacts with primary care. Data will be collected using the case report forms, medical records and a parent/guardian completed questionnaire. Costs will be calculated by attaching appropriate unit costs from publicly available sources (e.g. NHS Reference Costs) or hospital finance departments. We anticipate that 28 days will be sufficient to capture any readmissions. HRQoL of the participants will be measured within 24 hours of randomisation, 7 and 28 days using PedsQL Infant Scales 1-12 month Version (Acute) completed by the parent/guardian [32]. The PedsQL Family Impact Module (Acute) [34] will be used to measure the impact of the participants' health condition on the parents/guardians at 7 days. Discounting of costs and outcomes will not be required due to the short timeframe. Current guidelines for conducting [35-37] and reporting [38] economic evaluations will be followed where appropriate. Descriptive statistics (means, 95% confidence intervals) will be used to summarise (by treatment arm); health service use during primary hospital admission and after discharge until 28 days; associated costs; PedsQL Infant Scales and PedsQL Family Impact scores.

Doc no: TM09-LB01 Page 34 of 48 Sensitivity analyses will be conducted to explore the impact on the results of the costs-consequence analysis to variations in key assumptions. These will include an analysis from a broader societal perspective encompassing out-of-pocket costs borne by the parent/guardian (specifically due to inability to work/perform usual activities), and the impact of multiply imputing missing health economic data using chained equations and predictive mean matching. A health economic analysis plan will be written prior to analysis of these data.

14.4 Additional Analysis

Exploratory analyses for the primary outcome will be reported using interaction tests (treatment group by subgroup) and 99% confidence intervals for the following subgroups:

- I. Age (29-60 days, 61-90 days)
- II. Site
- III. Sex
- IV. Antibiotics pre randomisation
- V. Confirmed UTI*

14.5 Missing Data

Every effort will be made to minimise missing baseline and outcome data in this trial. The level and pattern of the missing data in the baseline variables and outcomes will be established by forming appropriate tables and the likely causes of any missing data will be investigated. This information will be used to determine whether the level and type of missing data has the potential to introduce bias into the analysis results for the proposed statistical methods, or substantially reduce the precision of estimates related to treatment effects. If necessary, these issues will be dealt with using multiple imputation or Bayesian methods for missing data as appropriate.

*Urinary Tract Infection (UTI) is defined as greater than 100,000 CFU/ml of a single, non-contaminant, organism from a single clean urine (clean catch, suprapubic aspiration, urethral catheter specimen) or greater than 100,000 CFU/ml of the same single organism from two non-clean urines (pads, bags, cotton wool).

Doc no: TM09-LB01 Page 35 of 48

15 STUDY WITHIN A TRIAL: Impact on recruitment by using an infographic in addition to the participant information sheet

15.1 Objectives

- 1. A cluster randomised study within a trial (SWAT) will be embedded within the EASY study to assess the impact on recruitment of using a simple specially developed information graphic (infographic) in addition to the standard PIS to explain the two treatment arms of the EASY Study to parents/guardians of eligible participants.
- 2. To explore satisfaction with and understanding of the EASY study consent process.

15.2 Background

Recruitment and retention to trials within a paediatric emergency setting is challenging as there is very little or no time for parents/guardians to consider research information and make an informed decision about their baby's involvement in a study. Parents can be distressed and understandably focused on their baby, often prioritising verbal information provided by clinicians over written study information. However, brief verbal information provision by practitioners in the emergency setting has been associated with poor parental understanding and poor recall of any aspect of the study presented [39]. Practitioner views and preferences may influence how they present the study, or be misunderstood by parents, which may impact upon trial recruitment and retention [40, 41].

We will explore ways to improve this in the EASY study, including assessing the effect of an infographic and collecting information on the consent process. Guidance on how to use the infographic will be provided during the site initiation visit (SIV). The infographic is a simple, brief representation of the information provided in the standard PIS about the two treatments and was developed with input from the PPIE group. The intention is to prompt a more structured conversation between the consenting clinician and the parent/guardian of the eligible child about the EASY study and how the randomisation will influence their child's care pathway.

After being provided with the PIS (and infographic if in the SWAT intervention arm) staff will ask each parent/guardian to complete a brief questionnaire within 48 hours post-screening. Staff will be asked to write the participants screening number at the top of the questionnaire. This will include parents who have been approached and declined their child's involvement in the trial. The questionnaire will aim to explore satisfaction with and understanding of the EASY study consent process, factors that may have informed decisions to decline participation in the EASY study and quality of decision making (measured using the validated SURE scale [42]). The questionnaire will be placed in a stamped self-addressed envelope and returned by post to the NICTU.

15.3 Intervention and Comparator (SWAT Objective 1)

EASY study sites allocated to the SWAT intervention arm will provide parents/guardians with an infographic in addition to the standard PIS during the consent process. Sites allocated to the control arm will use the standard PIS.

15.4 Participants

Parents/guardians of participants who are approached to participate in the EASY study.

Doc no: TM09-LB01 Page 36 of 48

Randomisation 15.5

The randomisation process will be separate from the main trial randomisation. Sites will be randomised (1:1 using mixed block sizes) to either the SWAT intervention or the SWAT control arm. The EASY study statistician will generate the randomisation sequence using NQuery Advisor.

15.6 Consent

Separate consent will not be required for Objective 1 (standard PIS versus standard PIS and infographic). For Objective 2 (questionnaire), consent will be implied by its completion and return, as it can be completed by all parents/guardians approached about the EASY study and not just those who consented for their child to participate.

15.7 **Outcome Measures**

Primary: Recruitment rates

Secondary:

- Immediate post-randomisation withdrawal rate (measured up to first dose of antibiotic postrandomisation)
- Retention rate at 28 days post-randomisation
- Cost per participant recruited and participant retained; calculated as the incremental cost of embedding the SWAT divided by the incremental number of participants recruited and the number of participants retained at 28 days.
- Satisfaction with and understanding of the consent process.
- Quality of parental decision making.

15.8 Analysis

Descriptive statistics will be used to summarise the outcomes by SWAT arm (where appropriate) including number (%), means (95% confidence intervals). A separate SWAT analysis plan will written prior to final analysis of the data.

The SWAT is registered on the SWAT repository: SWAT225 Ashley Agus, Kerry Woolfall, Mike Clarke, Tom Waterfield (2022 SEP 1 2328).pdf (qub.ac.uk)

Doc no: TM09-LB01

Page 37 of 48

16 PHARMACOVIGILANCE

16.1 Definition of Adverse Events

The European Clinical Trials Directive 2001/20/EC and applicable clinical trial regulations set out the legal requirements for adverse event recording, management and reporting of clinical trials.

The MHRA Good Clinical Practice Guide 2012 provides the definitions given in Table 7.

Table 7: Terms and Definitions for Adverse Events

Term	Definition
Adverse Event (AE)	Any untoward medical occurrence in a participant to whom a medicinal product has been administered, including occurrences which are not necessarily caused by or related to that product.
Adverse Reaction (AR)	Any untoward and unintended response in a participant to an investigational medicinal product, which is related to any dose administered to that participant.
Suspected unexpected Serious Adverse Reaction (SUSAR)	A serious adverse reaction the nature and severity of which is not consistent with the information about the medicinal product in question set out: • in the case of a product with a marketing authorisation, in the Summary of Product Characteristics (SmPC) for that product • in the case of any other investigational medicinal product, in the Investigator's Brochure (IB) relating to the trial in question.
Serious Adverse Event (SAE), Serious Adverse Reaction (SAR) or Unexpected Serious Adverse Reaction	Respectively, any adverse event, adverse reaction or unexpected adverse reaction that: results in death is life-threatening requires hospitalisation or prolongation of existing hospitalisation* results in persistent or significant disability or incapacity consists of a congenital anomaly or birth defect 'Important medical events' may also be considered serious if they jeopardise the subject or require an intervention to prevent one of the above consequences. The term 'life-threatening' in the definition of 'serious' refers to an event in which the patient was at risk of death at the time of the event; it does not refer to an event which hypothetically might have caused death if it were more severe.

^{*}Hospitalisation is defined as an inpatient admission regardless of length of stay, even if the hospitalisation is a precautionary measure for continued observation. Hospitalisations for a pre-existing condition, including elective procedures that have not worsened, do not constitute an SAE.

Doc no: TM09-LB01 Page 38 of 48

16.2 Adverse Event Reporting

The AE reporting period for the trial begins upon consent and ends at day 28 (the last follow up assessment).

The PI or designee should record all directly observed AEs and all AEs spontaneously reported by the parent/guardian. In addition, the parent/guardian will be asked about AEs as part of the follow up assessments to be completed.

This paediatric population may experience a range of AEs such as common cold or other common childhood illnesses. Symptoms that are due to an alternative emergent condition (e.g. upper respiratory tract infection or other viral illness) should not be reported as an AE, unless the event is considered by the PI or designee to be associated with the study drug or unexpectedly severe or frequent.

Symptoms known to be associated with UTI (fever, vomiting, and interference with normal activity) will be captured as part of the follow up assessments and should not be reported as an AE. Events that are collected as outcomes for the EASY study do not need to be reported as AEs, including treatment failure, deterioration, hospital readmission and fever.

Laboratory confirmed invasive bacterial infections (IBI) including bacterial meningitis and symptomatic bacteraemia should be reported as AEs. Complications of peripheral venous access such as extravasation injury, tissued lines and line infections should be reported as AEs.

All other events should be reported, including new onset of vomiting, diarrhoea, rashes or oral thrush (or a change in severity or frequency of these) which are common side effects of parenteral and oral antibiotics. See section 16.7 for the recording and reporting of adverse events and serious adverse events.

16.3 Assessment of Causality

The PI or designee should make an assessment of causality, i.e. the extent to which it is believed that the event may be related to the intervention (Table 8).

Table 8. Categories of causality for adverse events

Category	Definition
Definitely*	Temporal relationship of the onset, relative to administration of the product, is reasonable and there is no other cause to explain the event, or a re-challenge (if feasible) is positive.
Probably*	Temporal relationship of the onset of the event, relative to the administration of the product, is reasonable and the event is more likely explained by the product than any other cause.
Possibly*	Temporal relationship of the onset of the event, relative to administration of the product, is reasonable but the event could have been due to another, equally likely cause.
Unlikely	Temporal relationship of the onset of the event, relative to administration of the product, is likely to have another cause which can by itself explain the occurrence of the event.
Not Related	Temporal relationship of the onset of the event, relative to administration of the product, is not reasonable or another cause can by itself explain the occurrence of the event.

^{*} Where an event is assessed as possibly, probably or definitely related, the event is an AR.

Doc no: TM09-LB01 Page 39 of 48

16.4 Assessment of Severity

The PI or designee should make an assessment of severity according to the following categories (Table 9).

Table 9. Categories of severity for adverse events

Category	Definition
Mild (Grade 1)	A reaction that is easily tolerated by the trial participant, causing minimal discomfort and not interfering with every day activities.
Moderate (Grade 2)	A reaction that is sufficiently discomforting to interfere with normal everyday activities.
Severe (Grade 3)	A reaction that prevents normal everyday activities.
Life Threatening (Grade 4)	A reaction that has life threatening consequences; urgent intervention indicated.
Death (Grade 5)	A reaction that results in death.

16.5 Assessment of Seriousness

The PI or designee should make an assessment of seriousness on the basis that it:

- Resulted in death
- Is life-threatening
- Requires hospitalisation or prolongation of existing hospitalisation
- Results in persistent or significant disability or incapacity
- Consists of a congenital anomaly or birth defect
- Is any other important medical event(s) that carries a real, not hypothetical, risk of one of the outcomes above

16.6 Assessment of Expectedness

The PI or designee is required to make an assessment of expectedness for ARs (the event is possibly, probably or definitely related) based on the reference safety information (RSI).

The reference safety information is the Summary of Product Characteristics (SPC) for the oral or parenteral antibiotic as approved by the MHRA.

As documented in the relevant section of the SPC (section 4.8 undesirable effect) ARs may be classed as either:

- Expected: The AR is consistent with the toxicity of the study drug listed in the SPC
- Unexpected: The AR is not consistent with the toxicity in the SPC.

An AR may be described as 'unexpected' if it has occurred with greater frequency or severity that might otherwise have been expected.

Doc no: TM09-LB01 Page 40 of 48

16.7 Recording and Reporting of Adverse Events and Serious Adverse Events

AEs and SAEs should be recorded in the medical notes of the participant in accordance with GCP.

AEs are to be recorded on the Adverse Event Form within the CRF and submitted to the CTU as per the CRF submission schedule.

A SAE is defined as an AE that fulfils one or more of the criteria for seriousness outlined in section 16.5. SAEs will be evaluated by the PI or designated investigator for causality (i.e. their relationship to the study drug) and expectedness (if the event was deemed to be related).

SAEs are to be recorded on the Serious Adverse Event Form. SAEs should be reported to the CTU within 24 hours of the investigator becoming aware of the event, by email to clinicaltrials@nictu.hscni.net. All SAEs should also be reported on the AE Form within the CRF.

The site should not wait until all information about the event is available before notifying the CTU of the SAE. The CTU will acknowledge receipt of the SAE Form by email to the site. Information not available at the time of the initial report must be sought and submitted to the CTU as it becomes available.

16.8 Suspected Unexpected Serious Adverse Reaction (SUSAR)

Suspected unexpected serious adverse reactions (SUSARs) are SAEs that are considered to be related to the intervention and are unexpected, i.e. their nature or severity is not consistent with the RSI.

The CTU is responsible for reporting SUSARs to the Sponsor, REC and MHRA within the required timelines as per the regulatory requirements. A fatal or life threatening SUSAR must be reported within 7 days after the CTU has first knowledge of such an event. Relevant follow up information will be sought and communicated within an additional 8 days. All other SUSARs will be reported to MHRA and REC within 15 days after the knowledge of such an event.

16.9 Recording and Reporting Urgent Safety Measures

The Sponsor and investigator may take appropriate urgent safety measures to protect clinical trial participants from any immediate hazard to their health and safety. The investigator may implement urgent safety measures without prior approval from the REC or MHRA.

When a PI becomes aware of information that necessitates an urgent safety measure, they should phone the MHRA Clinical Trials helpline (020 3080 6456) and discuss the issue with a safety scientist or medical assessor immediately after an urgent safety measure has been implemented.

The PI or designee should report the urgent safety measure to the CTU immediately, by email to clinicaltrials@nictu.hscni.net.

The CTU will report the urgent safety measure to the Chief Investigator and to the Sponsor immediately, using the dedicated email address: clinical.trials@belfasttrust.hscni.net. The CI will notify the MHRA and the REC providing full details of the information they have received and the decision-making process leading to the implementation of the urgent safety measure within 3 days.

The PI or designee should respond to queries from the Sponsor or Chief Investigator immediately to ensure the adherence to reporting requirements to REC and MHRA.

Doc no: TM09-LB01 Protocol v3.0 Final_25/09/2024

Page 41 of 48

17 DATA MONITORING

17.1 Data Access

The agreement with each PI will include permission for trial related monitoring, audits, ethics committee review and regulatory inspections, by providing direct access to source data and trial related documentation. Each participant's confidentiality will be maintained and their identity will not be made publicly available, to the extent permitted by the applicable laws and regulations.

17.2 Monitoring Arrangements

The CTU will be responsible for trial monitoring. The frequency and type of monitoring (on site and/or remote) will be detailed in the monitoring plan and agreed by the Sponsor.

Before the trial starts at a participating site, training will take place to ensure that site staff are fully aware of the trial protocol and procedures. Checks will take place to ensure all relevant essential documents and trial supplies are in place. Monitoring during the trial will check the accuracy of data entered into the CRF against source documents, adherence to the protocol, procedures and GCP, and the progress of participant recruitment and follow up.

The PI or designee should ensure that the monitor can access all trial related documents (including source documents) that are required to facilitate the monitoring process. The extent of source data verification (SDV) will be documented in the monitoring plan.

18 REGULATIONS, ETHICS AND GOVERNANCE

18.1 Regulatory and Ethical Approvals

The trial will comply with the principles of GCP, the requirements and standards set out in the UK policy framework for health and social care research and the Medicines for Human Use (Clinical Trials) Regulations 2004 and subsequent amendments. The trial will be conducted in accordance with the ethical principles that have their origin in the Declaration of Helsinki. The protocol will be approved by a Research Ethics Committee (REC) and clinical trial authorisation (CTA) will be obtained from the MHRA under the notification scheme for Type A CTIMPs before the start of the trial.

The trial protocol is prepared in compliance with the SPIRIT 2013 statement [43] and the trial will be registered at https://www.isrctn.com/ before randomisation of the first participant.

18.2 Protocol Compliance

The investigators will conduct the study in compliance with the protocol given approval/favourable opinion by the REC and the MHRA. A protocol deviation is defined as an incident which deviates from the normal expectation of a particular part of the trial process. Any deviations from the protocol will be fully documented. A serious breach is defined as a deviation from the trial protocol or GCP which is likely to effect to a significant degree:

- (a) the safety or physical or mental integrity of the subjects of the trial; or
- (b) the scientific value of the trial

The PI or designee is responsible for ensuring that any potential serious breaches are reported directly to the CTU within one working day using the dedicated email address (clinicaltrials@nictu.hscni.net).

Doc no: TM09-LB01 Page 42 of 48 The CTU will notify the CI and Sponsor immediately to ensure adherence to reporting requirements to REC and MHRA where a serious breach has occurred. Protocol compliance will be monitored by the CTU to ensure that the trial protocol is adhered to and that necessary paperwork (e.g. CRFs and participant consent forms) is being completed appropriately.

18.3 Protocol Amendments

All protocol amendments will be undertaken in accordance with the regulatory requirements. Substantial changes to the protocol will require REC and MHRA approval prior to implementation, except when modification is needed to eliminate an immediate hazard to participants.

18.4 Good Clinical Practice

The trial will be carried out in accordance with the principles of the International Conference on Harmonisation Good Clinical Practice (ICH-GCP) guidelines (www.ich.org). All members of the trial team will be required to have completed GCP training.

18.5 Indemnity

The BHSCT will provide indemnity for any negligent harm caused to participants through the Clinical Negligence Fund in Northern Ireland. Queen's University Belfast will provide indemnity for negligent and non-negligent harm caused to participants by the design of the research protocol by Queen's University Belfast staff.

18.6 Participant Confidentiality

In order to maintain confidentiality, all CRFs, questionnaires, study reports and communication regarding the study will identify the participants by their unique participant study number and initials only. Participant confidentiality will be maintained at every stage and their identity will not be made publicly available, to the extent permitted by the applicable laws and regulations.

18.7 Record Retention

The site PI will be provided with an Investigator Site File (ISF) by the CTU and will maintain all trial records according to GCP and the applicable regulatory requirements. The PI is responsible for the archiving of essential documents at their sites in accordance with the requirements of the applicable regulatory requirements, Sponsor and local policies. The PI has a responsibility to allow Sponsor access to archived data and can be audited by the Sponsor on request. Following confirmation from the Sponsor the CTU will notify the PI when they are no longer required to maintain the files. If the PI withdraws from the responsibility of keeping the trial records, custody must be transferred to a person willing to accept responsibility and this must be documented in writing to the CTU and Sponsor. The TMF will be held by the CTU within the BHSCT and the essential documents that make up the TMF will be listed in a SOP. On completion of the trial, the TMF and study data will be archived by the CTU according to the applicable regulatory requirements and as required by the BHSCT as Sponsor.

18.8 Competing Interests

The research costs are funded by the NIHR Health Technology Assessment Programme. The CI and members of the TMG have no financial or non-financial competing interests and the members of the DMEC and TSC will be asked to confirm that they have no conflict of interest. In the event that a DMEC or TSC member reports a conflict of interest, advice will be sought from the Sponsor.

Doc no: TM09-LB01 Page 43 of 48

19 DISSEMINATION/PUBLICATIONS

19.1 Publication Policy

The study will be reported in accordance with the CONSORT guideline [30]. If necessary, the CONSORT and SPIRIT Extension for RCTs Revised in Extenuating Circumstances (CONSERVE) statement [44] will also be applied in the event that the COVID-19 pandemic or any other extenuating circumstances require major modifications to the trial during its course.

We will publish our trial protocol and statistical analysis plan to ensure transparency in our methodology. The study findings will be presented at national and international meetings. Presentation at these meetings will ensure that results and any implications are rapidly disseminated to the wider UK paediatric emergency medicine community.

In accordance with the open access policies proposed by the NIHR we plan to publish the clinical findings of the trial as well as a separate paper describing the cost-consequence analysis in the NHS setting in high quality peer-reviewed open access (e.g. including via Pubmed Central) journals. This will secure a searchable compendium of these publications and make the results readily accessible to the public, health care professionals and scientists. A final report will also be published in the NIHR HTA journal.

We will actively promote the findings of the study to journal editors and opinion leaders in paediatric emergency medicine to ensure the findings are widely disseminated (e.g. through editorials and conference presentations) and are included in future guidelines. Due to limited resources, it will not be possible to provide each parent/guardian with a personal copy of the results of the trial. However, upon request, parents/guardians involved in the trial will be provided with a lay summary of the principal study findings. We will also work with our PPIE Advisory Group, PPI co-applicant, and PPI member of our Trial Steering Committee (should they be willing to contribute) to produce lay summaries, and determine a dissemination strategy of these, for circulation via relevant family support networks.

The most significant results will be communicated to the wider public through media releases. An ongoing update of the trial will also be provided on the CTU website.

19.2 Authorship Policy

Authorship will be determined according to the internationally agreed criteria for authorship (www.icmje.org).

19.3 Data Access/Sharing

Following publication of the primary and secondary outcomes there may be scope to conduct additional analyses on the data collected. In such instances formal requests for data will need to be made in writing to the CI via the CTU, who will discuss this with the Sponsor. The study will comply with the good practice principles for sharing individual participant data from publicly funded clinical trials [45, 46] and data sharing will be undertaken in accordance with the required regulatory requirements. In the event of publications arising from such analyses, those responsible will need to provide the CI with a copy of any intended manuscript for approval prior to submission.

Doc no: TM09-LB01 Page 44 of 48 Protocol v3.0 Final_25/09/2024

20 REFERENCES

- 1. Waterfield T, Lyttle MD, Munday C, et al. Validating clinical practice guidelines for the management of febrile infants presenting to the emergency department in the UK and Ireland. Arch Dis Child. 2021 Sep 16:archdischild-2021-322586.
- 2. Pantell RH, Roberts KB, Adams WG, et al. Evaluation and Management of Well-Appearing Febrile Infants 8 to 60 Days Old. Pediatrics. 2021 Aug;148(2):e2021052228. doi: 10.1542/peds.2021-052228. Epub 2021 Jul 19. Erratum in: Pediatrics. 2021 Nov;148(5).
- 3. Bonilla L, Gomez B, Pintos C, et al. Prevalence of Bacterial Infection in Febrile Infant 61- 90 Days Old Compared With Younger Infants. Pediatr Infect Dis J. 2019 Dec;38(12):1163- 1167.
- 4. Mintegi S, Gomez B, Carro A, et al. Invasive bacterial infections in young afebrile infants
- 5. with a history of fever. Arch Dis Child. 2018 Jul;103(7):665-669.
- 6. Velasco R, Gomez B, Benito J, et al. Accuracy of PECARN rule for predicting serious bacterial infection in infants with fever without a source. Arch Dis Child. 2021 Feb;106(2):143-148.
- 7. Mintegi S, Bressan S, Gomez B, et al. Accuracy of a sequential approach to identify young febrile infants at low risk for invasive bacterial infection. Emerg Med J. 2014 Oct;31(e1):e19-24.
- 8. Gomez B, Mintegi S, Bressan S, et al. Validation of the "Step-by-Step" Approach in the Management of Young Febrile Infants. Pediatrics. 2016 Aug;138(2):e20154381.
- 9. Tullus K. Fifteen-minute consultation: Why and how do children get urinary tract infections? Arch Dis Child Educ Pract Ed. 2019;104(5):244-7
- 10. Craig JC, Irwig LM, Knight JF, et al. Symptomatic urinary tract infection in preschool Australian children. J Paediatr Child Health. 1998;34(2):154-9.
- 11. Robinson JL, Finlay JC, Lang ME, et al. Urinary tract infections in infants and children: diagnosis and management. Paediatr Child Health 2014;19:315–9.doi:10.1093/pch/19.6.315
- 12. Tosif S, Baker A, Oakley E et al. Contamination rates of different urine collection methods for the diagnosis of urinary tract infections in young children: an observational cohort study. J Paediatr Child Health 2012; 48: 659-64.
- 13. Tzimenatos L, Mahajan P, Dayan PS et al. Accuracy of the Urinalysis for Urinary Tract Infections in Febrile Infants 60 Days and Younger. Pediatrics 2018; 141.
- 14. Fever in under 5s: assessment and initial management. NICE clinical guideline [NG143]. Published: 07 November 2019 Last updated: 26 November 2021. Available at https://www.nice.org.uk/guidance/ng143
- 15. Infant <90 days of age with fever and no source pathway for children presenting to hospital from the community. British Society for Antimicrobial Chemotherapy (BSAC). Published 2021. Available at https://bsac.org.uk/paediatricpathways/febrile-infant-aged-90- days.php
- Urinary tract infection in under 16s: diagnosis and management. NICE clinical guideline [CG54].
 Published: 22 August 2007 Last updated: 31 October 2018. Available at https://www.nice.org.uk/guidance/cg54
- 17. Pyelonephritis (acute): antimicrobial prescribing. NICE guideline [NG111]. Published: 31 October 2018 available at https://www.nice.org.uk/guidance/ng111
- 18. Cave D. Can oral antibiotics be used to treat urinary tract infections in infants aged 2-3 months? Arch Dis Child. 2021 Nov;106(11):1135-1138.
- 19. Strohmeier Y, Hodson EM, Willis NS, et al. Antibiotics for acute pyelonephritis in children. Cochrane Database Syst Rev. 2014;155:CD003772.
- 20. Bocquet N , Sergent Alaoui A , Jais J-P , et al . Randomized trial of oral versus sequential IV/oral antibiotic for acute pyelonephritis in children. Pediatrics 2012;129:e269–75.
- 21. Hoberman A, Wald ER, Hickey RW, et al. Oral versus initial intravenous therapy for urinary tract infections in young febrile children. Pediatrics. 1999 Jul;104(1 Pt 1):79-86.
- 22. Montini G, Toffolo A, Zucchetta P, et al. Antibiotic treatment for pyelonephritis in children: multicentre randomised controlled non-inferiority trial. BMJ 2007;335:386–8
- 23. Bocquet N, Sergent Alaoui A, Jais JP, et al. Randomized trial of oral versus sequential IV/oral antibiotic for acute pyelonephritis in children. Pediatrics. 2012 Feb;129(2):e269-75. 23. Buettcher

Doc no: TM09-LB01 Page 45 of 48

- M, Trueck J, Niederer-Loher A, et al. Swiss consensus recommendations on urinary tract infections in children. Eur J Pediatr. 2021 Mar;180(3):663-674.
- 24. Robinson JL, Finlay JC, Lang ME, et al. Canadian Paediatric Society, Infectious Diseases and Immunization Committee, Community Paediatrics Committee. Urinary tract infections in infants and children: Diagnosis and management. Paediatr Child Health. 2014 Jun;19(6):315-25.
- 25. Pantell RH, Roberts KB, Adams WG et al. Evaluation and Management of Well-Appearing Febrile Infants 8 to 60 Days Old. Pediatrics. 2021 Aug;148(2):e2021052228.
- 26. Leigh S, Grant A, Murray N, et al. The cost of diagnostic uncertainty: a prospective economic analysis of febrile children attending an NHS emergency department. BMC Med. 2019 Mar 6;17(1):48.
- 27. Avery KNL, Williamson PR, Gamble C, et al. Informing efficient randomised controlled trials: exploration of challenges in developing progression criteria for internal pilot studies. BMJ Open 2017;7(2):e013537. doi: 10.1136/bmjopen-2016-01353
- 28. Dieckmann, R.A., Brownstein, D. and Gausche-Hill, M., 2010. The pediatric assessment triangle: a novel approach for the rapid evaluation of children. Pediatric emergency care, 26(4), pp.312-315.
- 29. Meredith S, Ward M, Booth G, et al. Risk-adapted approaches to the management of clinical trials: guidance from the Department of Health (DH)/Medical Research Council(MRC)/Medicines and Healthcare Products Regulatory Agency (MHRA) Clinical Trials Working Group. Trials. 2011 Dec 13;12(Suppl 1):A39. doi: 10.1186/1745-6215-12-S1-A39.
- 30. Schulz KF, Altman DG, Moher D, et al. CONSORT 2010 Statement: Updated Guidelines for Reporting Parallel Group Randomised Trials. PLOS Medicine. 2010;7(3):e1000251. doi: 10.1371/journal.pmed.1000251
- 31. Wilson C, Rooshenas L, Paramasivan S, et al. Development of a framework to improve the process of recruitment to randomised controlled trials (RCTs): the SEAR (Screened, Eligible, Approached, Randomised) framework. Trials 2018;19(1):50. doi: 10.1186/s13063-017-2413-6
- 32. Varni JW, Limbers CA, Neighbors K, et al. The PedsQL™ Infant Scales: feasibility, internal consistency reliability, and validity in healthy and ill infants. Qual Life Res. 2011 Feb;20(1):45-55.
- 33. Mistry RD, Stevens MW, Gorelick MH. Health-related quality of life for pediatric emergency department febrile illnesses: an evaluation of the Pediatric Quality of Life Inventory 4.0 Generic Core Scales. Health Qual Life Outcomes. 2009 Jan 29;7:5.
- 34. Varni JW, Sherman SA, Burwinkle TM, et al. The PedsQL Family Impact Module: preliminary reliability and validity. Health Qual Life Outcomes. 2004 Sep 27;2:55.
- 35. National Institute for Health and Care Excellence. NICE health technology evaluations: the manual.2022. Online https://www.nice.org.uk/process/pmg36/chapter/introduction-to-health-technology-evaluation [last accessed 07/03/2023]
- 36. Drummond MF, Schulper MJ, Claxton K, Stoddart GL, Torrance GW. Methods for the economic evaluation of health care programmes. Fourth Edition. Oxford: Oxford University Press, 2015
- 37. Glick HA, Doshi JA, Sonnad SS, et al. Economic evaluation in clinical trials. Second Edition. Oxford: Oxford University Press OUP, 2014
- 38. Husereau D, Drummond M, Augustovski F, et al. CHEERS 2022 ISPOR Good Research Practices Task Force. Consolidated Health Economic Evaluation Reporting Standards 2022 (CHEERS 2022) Statement: Updated Reporting Guidance for Health Economic Evaluations. Value Health. 2022 Jan;25(1):3-9.
- 39. Roper L, Lyttle MD, Gamble C, et al. Seven-step framework to enhance practitioner explanations and parental understandings of research without prior consent in paediatric emergency and critical care trials. Emerg Med J. 2021 Mar;38(3):198-204. doi: 10.1136/emermed-2020-209488.
- 40. Deja E, Peters MJ, Khan I, et al. Establishing and augmenting views on the acceptability of a paediatric critical care randomised controlled trial (the FEVER trial): a mixed methods study. BMJ Open. 2021 Mar 10;11(3):e041952. doi: 10.1136/bmjopen-2020-041952.
- 41. Pant S, Elias MA, Woolfall K, et al. Parental and professional perceptions of informed consent and participation in a time-critical neonatal trial: a mixed-methods study in India, Sri Lanka and Bangladesh. BMJ Glob Health. 2021 May;6(5):e005757. doi: 10.1136/bmjgh-2021-005757.

Doc no: TM09-LB01 Page 46 of 48

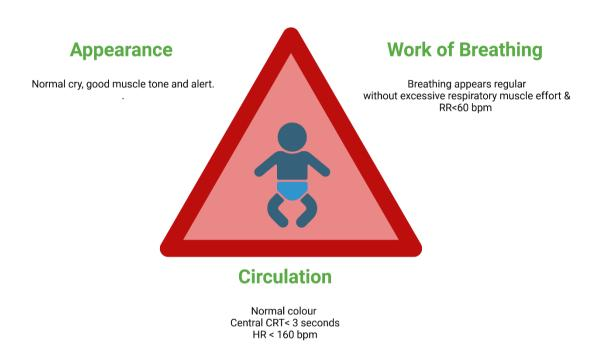
- 42. Ferron Parayre A, Labrecque M, Rousseau M, et al. Validation of SURE, a four-item_clinical checklist for detecting decisional conflict in patients. Med Decis Making. 2014 Jan;34(1):54-62.
- 43. Chan A-W, Tetzlaff JM, Gøtzsche PC, et al. SPIRIT 2013 explanation and elaboration: guidance for protocols of clinical trials. British Medical Journal 2013;346:e7586. doi: 10.1136/bmj.e7586
- 44. Orkin AM, Gill PJ, Ghersi D, et al. Guidelines for Reporting Trial Protocols and Completed Trials Modified Due to the COVID-19 Pandemic and Other Extenuating Circumstances: The CONSERVE 2021 Statement. JAMA 2021;326(3): 257-65. doi:10.1001/jama.2021.9941
- 45. Tudur Smith C, Hopkins C, Sydes M, et al. Good Practice Principles for Sharing Individual Participant Data from Publicly Funded Clinical Trials. Trials. 2015;16 (Suppl 2):01. doi: 10.1186/1745-6215-16-S2-O1
- 46. Tudur Smith C, Nevitt S, Appelbe D, et al. Resource implications of preparing individual participant data from a clinical trial to share with external researchers. Trials. 2017 Jul 17;18(1):319. doi: 10.1186/s13063-017-2067-4.

Doc no: TM09-LB01 Page 47 of 48

21 APPENDICES

21.1 Appendix 1: Paediatric Assessment Triangle

Paediatric Assessment Triangle



Normal Appearance defined as having a normal cry, good muscle tone and alert.

Normal Circulation defined as normal colour, heart rate less than 160 beats per minute and a central capillary refill time of less than three seconds.

Normal Work of breathing defined as regular breathing without excessive respiratory muscle effort and RR<60 breaths per minute.

Doc no: TM09-LB01 Page 48 of 48